



- Design, Consulting, Engineering & Construction Leader in SEE -

### **Content**



0	Company Profile	3
0	Energoprojekt Key Markets	8
0	Corporate Structure	11
0	Operating Results - Key Financials	16
0	Current Projects	25
0	Company Shares	32
0	Four-year business policy program	37

### **Company Profile - Highlights**



- ➤ 2011. Energoprojekt celebrated sixty years of its existence as the only large provider of design, engineering, and construction services in South East Europe.
- ➤ The renowned U.S. magazine Engineering News Record (ENR) have published a ranking list of the largest international companies, ranking them by total revenue earned in international markets. On the ranking list of the largest international design and consulting companies, Energoprojekt ranked 124<sup>th</sup> place, while on the ranking list of the largest contracting companies Energoprojekt was placed 222<sup>nd</sup>.
- Approximately 55 % of Energoprojekt revenues were from international markets, while the remaining 45 % of the income was realized in Serbia in the 2012.
- ➤ Energoprojekt Holding is a publicly traded company, listed on the Prime Market of the Belgrade Stock Exchange with market capitalization of approx. €64 million (as of May 1<sup>st</sup>, 2013).
- ➤ The constant growth in the value of Energoprojekt stocks, which started from the middle of last year, is in direct correlation with business performance of the company. In the past few years Energoprojekt significantly improved it's order book, increased operating revenue, operating cash flow and net asset value, while in the same time company reduced the debt level, so that the indicators such as return on equity and return on assets, made a growth of approximately 65% Y-o-Y.

### **Company Profile - Brief History**



- ➤ Energoprojekt was founded in 1951. in Belgrade, as a state owned company to provide design and consultancy services within hydro and thermal power generation and water management.
- During its long and successful history, Energoprojekt extended its business activities to the fields of: power generation, transmission and distribution, urban planning, buildings construction, infrastructure, water management and environmental protection, industry and information technologies.
- ➤ Throughout six decades, Energoprojekt designed and developed complex projects in more than 70 countries worldwide. The following list is a brief summary of relevant projects:
- Fifty hydro power plants,
- Thirty-four thermal power plants,
- Fifteen industrial power plants,
- Twenty heating plants and thirty-four district heating systems,
- Over two hundred power transmission and distribution substations,
- Several thousand kilometers of overhead transmission and cable lines.
- Over fifty projects of rural and urban electrification,
- Fifteen water management plants and basin developments,
- Forty complex land improvement systems,
- Over thirty water management and river flood control projects,
- About fifty municipal and industrial water supply and sewage systems,
- One hundred public buildings,
- Ten conference centers,
- Several hundreds of housing projects, hospitals, health centers, tourist and sports facilities, etc.





### **Company Profile – Core Business Areas**



#### **Energy, Environment and Water**

#### Focus on design and consulting

Serbia: Rehabilitation of Unit B2 TPP "Kostolac B2" (348 MW) with reconstruction of electrostatic precipitators



 Qatar: Qatar system for electrical energy transmission and distribution, phases VII, VIII, IX



Ethiopia: Design & supervision for HPP "Tekeze" (4x75 MW) and Dam h=185m



Source: Energoprojekt

#### **Building and Infrastructure Construction**

#### Focus on construction and engineering

Serbia: Construction of the Motorway E75, M22, section Novi Sad- Belgrade



■ Kazakhstan: Design & construction of shopping mall & entertainment center in Aktau, A=49,000m2

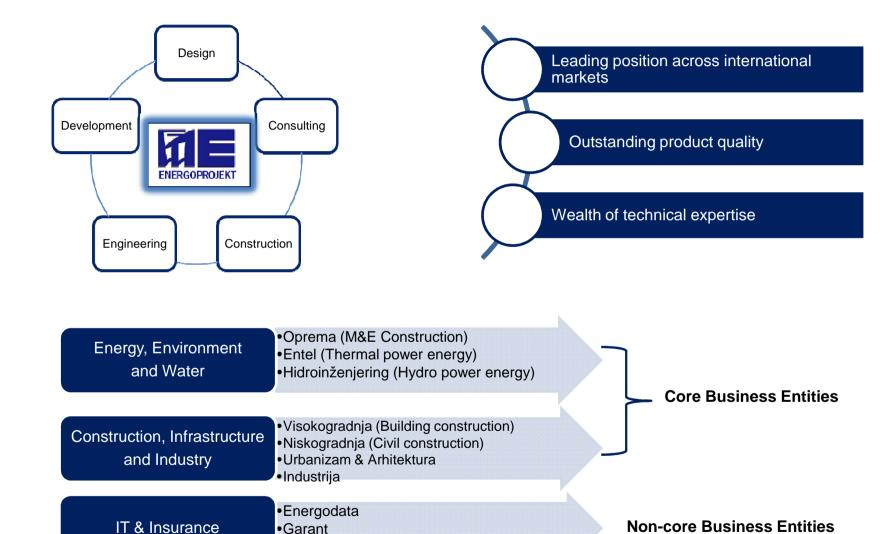


 Russia: Construction works for the paper factory Mondi, Siktivkar



### **Company Profile - Services**





### **Content**



0	Company Profile	3
0	Energoprojekt Key Markets	8
0	Corporate Structure	11
0	Operating Results - Key Financials	16
0	Current Projects	25
0	Company Shares	32
0	Four-year business policy program	37

### **Overview of Energoprojekt Key Markets**



- ➤ With more than 20 branch and representative offices on four continents Energoprojekt has established a leading position across international markets.
- > By generated revenues, apart from the local market, the most important markets are: Kazakhstan, Russia, Qatar, Oman, UAE, Algeria, Nigeria, Uganda, Ghana, Zambia and Peru.



### **Energoprojekt's Markets**



- ➤ Over €5 billion are expected to be invested in major energy projects in Serbia and the wider South East Europe region in the next few years:
  - Thermal Power Plants (coal-fired) Kolubara B (capacity 2x350MW) and TENT B (Obrenovac, 700MW);
  - The construction of reversible hydro power plant Bistrica;
  - Rehabilitation and up-grading of hydro power plants Zvornik, Bajina Bašta and Djerdap;
  - Oil pipeline from Constance, Romania to Trieste, Italy;
  - Gas pipeline, South Stream, from Bulgaria through Serbia to Hungary.
- **Energy consultancy** in the Middle East and Africa, where Energoprojekt is continuing to compete successfully with large US and EU companies, is expected to remain slightly affected by the debt crises and bring additional contracts.
- > Domestic **infrastructure sector** is forecasted to see major investment of over €4 billion financed by the Government of Serbia and multilateral financial institutions:
  - Building and breaking through the second tunnel tube of the tunnel "Straževica", the bypass around Belgrade,
  - Involvement of the Energoprojekt in the construction of the highway E-763 section,
  - Engaging the Energoprojekt in the preparation of project documentation and construction of metro systems in foreign markets (and in perspective in Belgrade).



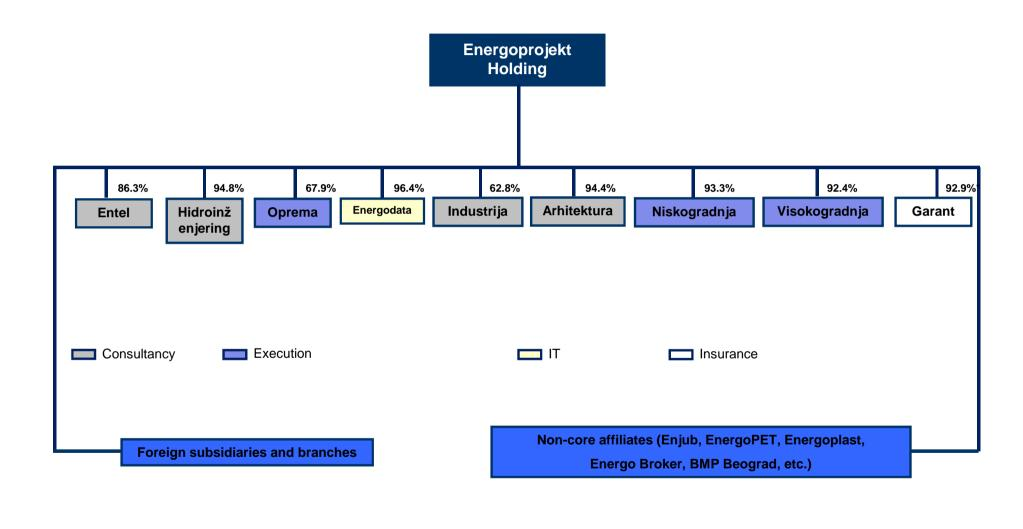
### **Content**



0	Company Profile	3
0	Energoprojekt Key Markets	8
0	Corporate Structure	11
0	Operating Results - Key Financials	16
0	Current Projects	25
0	Company Shares	32
0	Four-year business policy program	37

### **Corporate Structure**



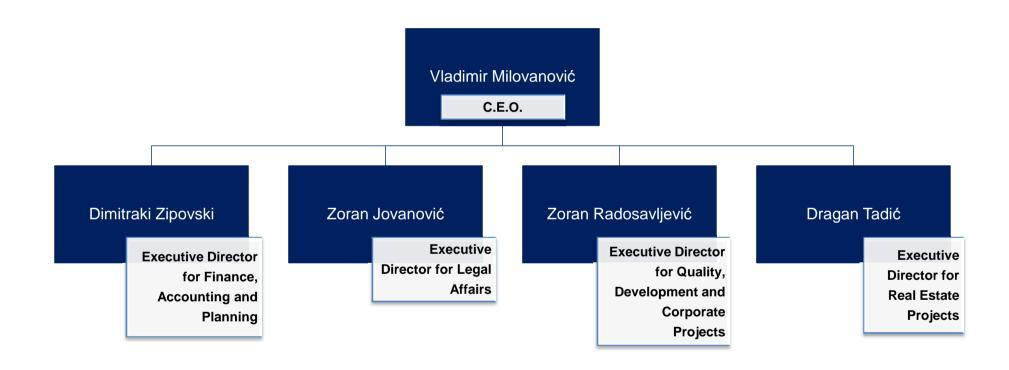


 $\pi =$ 

### **Experienced Management**



#### **Executive Board**







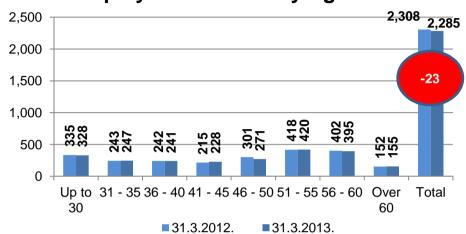
#### **Supervisory Board**

<b>1</b>

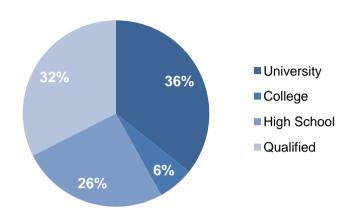
### **Employee Structure, 31.03.2013.**



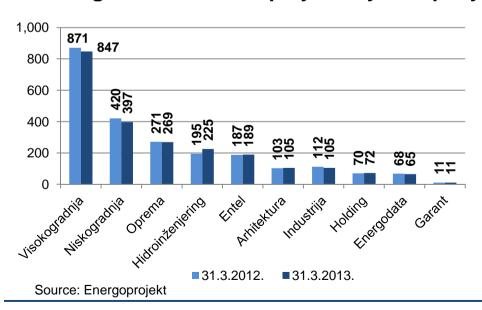




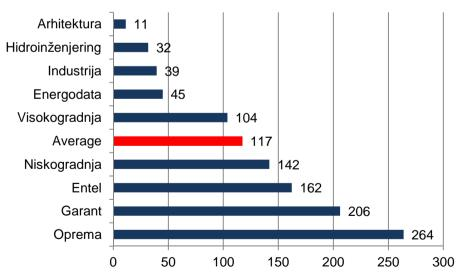
#### **Employee Structure by Qualifications**



#### **Average Number of Employees by Company**



#### **Employee Productivity by Company, I-XII 2012**



### **Content**

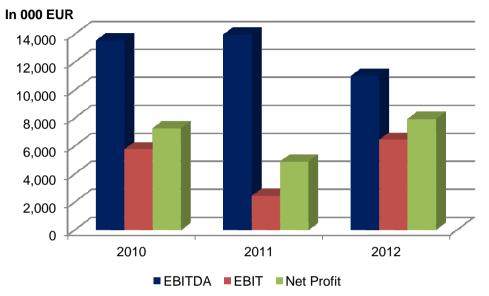


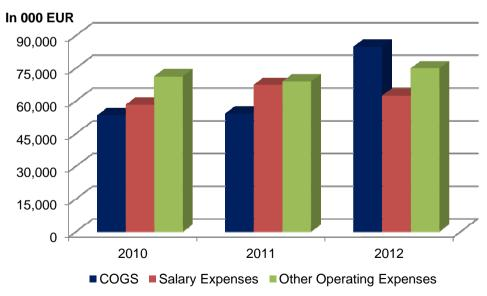
0	Company Profile	3
0	Energoprojekt Key Markets	8
0	Corporate Structure	11
0	Operating Results - Key Financials	16
0	Current Projects	25
0	Company Shares	32
0	Four-year business policy program	37

### **Key Financials of Energoprojekt, 31.12.2012.**



Income Statement 000 EUR *	2010	2011	2012
Operating Revenues	196,318	204,458	233,147
Sales	234,774	207,862	226,602
Other Operating Revenues	-38,456	-3,404	6,545
Operating Expenses	182,782	190,490	222,142
COGS	53,375	54,216	84,874
Salary Expenses	58,193	67,360	62,383
Other Operating Expenses	71,214	68,914	74,885
EBITDA	13,536	13,967	11,005
EBITDA margin	5.71%	6.66%	4.79%
Amortisation	7,784	11,546	4,566
EBIT	5,752	2,421	6,439
EBIT margin	2.43%	1.15%	2.80%
Financial Result	3,143	-2,671	3,241
One-time Revenues (net)	-213	6,063	-404
EBT	8,654	5,640	8,947
EBT margin	3.65%	2.69%	3.90%
Net Profit	7,265	4,864	7,929
Net profit margin	3.07%	2.32%	3.45%







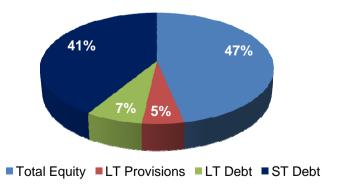
<sup>\*</sup> data is from consolidated financial statements

### **Key Financials of Energoprojekt, 31.12.2012.**

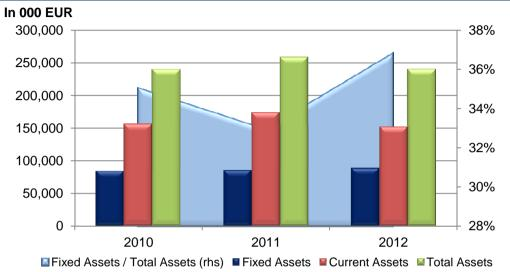


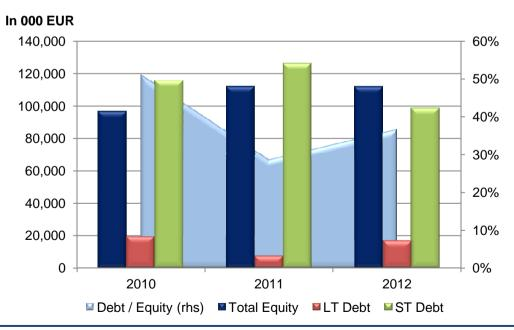
Balance Sheet 000 EUR *	2010	2011	2012
Dalarico Orioct des Lett			
Fixed Assets	84,101	85,195	88,422
Intangible Assets	861	790	620
PPE	64,382	73,084	74,039
Long Term Placement	18,859	11,322	13,764
Current Assets	156,023	173,595	151,841
Inventories	39,284	42,670	26,875
Fixed Assets for Sale	85	77	564
Cash, Placements, Receivables	116,654	130,847	124,402
Defered Tax Assets	0	0	0
Total Assets	240,124	258,790	240,263
Total Equity	96,698	111,964	111,884
LT Provisions	8,222	12,757	12,211
LT Debt	19,328	7,508	16,772
ST Debt	115,640	126,243	98,630
Total Equity and Liabilities	240,124	258,790	240,263

#### **Balance Sheet, XII 2012**



<sup>\*</sup> data is from consolidated financial statements







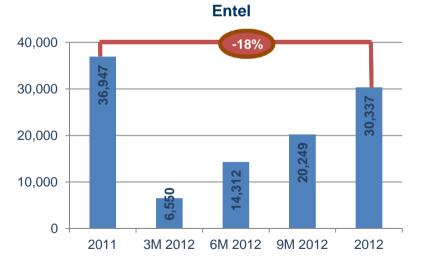


#### Sales by subsidiary company in 000 EUR, movements by periods \*







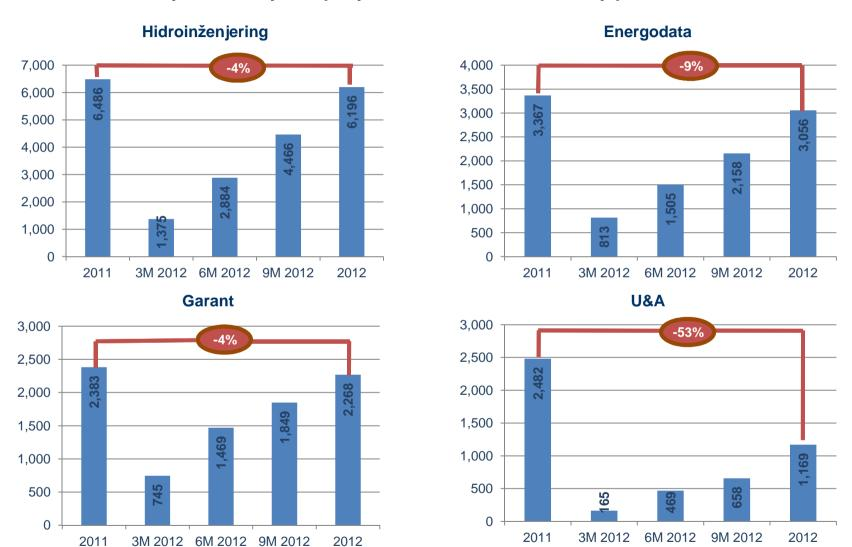


<sup>\*</sup> data is from unconsolidated financial statements





#### Sales by subsidiary company in 000 EUR, movements by periods \*



\* data is from unconsolidated financial statements





Sales by subsidiary company in 000 EUR, movements by periods \*







### **Key Financials of Energoprojekt, 31.12.2012.**



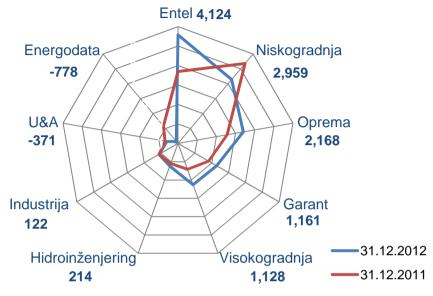
EBT by company, in 000 EUR

31.12.2011	31.12.2012
2,424	4,124
3,928	2,959
1,409	2,168
733	1,161
373	1,128
92	214
106	122
-288	-371
148	-778
	2,424 3,928 1,409 733 373 92 106 -288

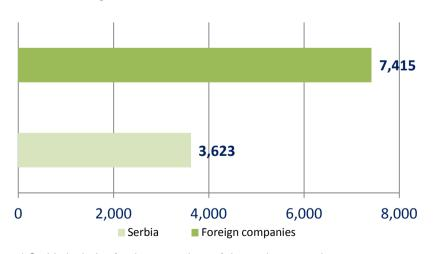




<sup>\*</sup> data is from unconsolidated financial statements



#### EBT by divisions\*, in 000 EUR



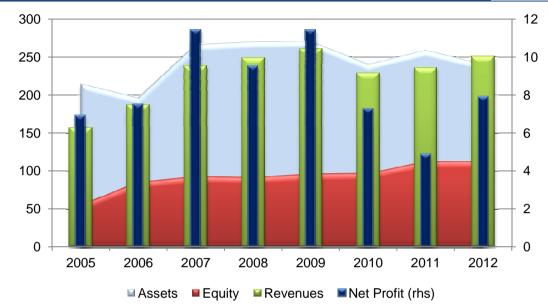
<sup>\*</sup> Serbia includes foreign operations of domestic companies



### **Strong Historical Performance**



- > From 2005 to 2012:
  - Revenues increased by 1.6 x
  - Profit improved by 1.1 x
  - Productivity more than doubled
- Energoprojekt performance was partly affected by the recession and depreciation of the Serbian dinar.



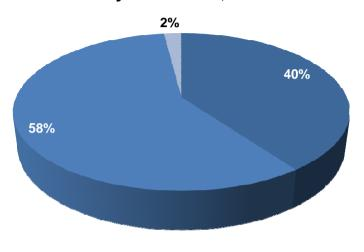
	million EUR						
Year	Revenues	Net Profit	Assets	Equity	ROA	ROE	Productivity*
2005	157.1	6.9	214.9	55.1	3.2%	12.5%	49
2006	186.6	7.5	196.1	85.1	3.8%	8.8%	66
2007	238.1	11.4	266.1	92.5	4.9%	12.9%	82
2008	248.7	9.5	269.7	91.2	3.6%	10.4%	89
2009	261.1	11.4	270.5	95.6	4.2%	12.2%	97
2010	228.7	7.3	240.1	96.7	2.9%	7.6%	88
2011	235.7	4.9	258.8	112.0	2.0%	4.7%	102
2012	250.8	7.9	240.3	111.9	3.2%	7.1%	117
CAGR	8.11%	2.28%	1.88%	12.53%	-	-	15.61%

Source: Energoprojekt \* In EUR 000 per employee

### Diversified Sales Lessens the Impact of Business Cycles



#### Sales by industries, 31.12.2012.

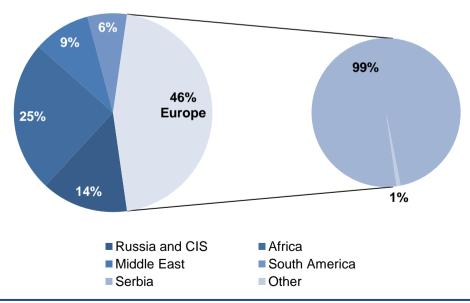




■ Construction, Infrastructure and Industry

■IT & Insurance

#### **Sales by regions, 31.12.2012.**



### **Content**



0	Company Profile	3
0	Energoprojekt Key Markets	8
0	Corporate Structure	11
0	Operating Results - Key Financials	16
0	Current Projects	25
0	Company Shares	32
0	Four-year business policy program	37

### **Main Current Projects**



#### **Energy, Environment and Water**

Focus on design and consulting

- Algeria: Detailed design development, technical assistance and supervision on the construction of several dams - €14.7 m;
- Quatar, UAE and Oman: Development of the Medium-term strategy of supplying Quatar with electricity and water - €7 m;
- Serbia: Installation and maintenance of 200 ATMs -€11.3 m;
- Nigeria: Construction of 330/132kV and 132/33kV Substations Erucan - €10.8 m;
- Peru: Rehabilitation and reconstruction of the road section Pericos-San Ignacio - \$33 m;
- Peru: Rehabilitation and reconstruction of the road Chongoyape-Cochabamba-Cajamarca - €23.4 m;
- Uganda: Reconstruction of several roads in the area of the city of Kampala - €5.6 m;

# **Building and Infrastructure Construction & Development**

Focus on construction and engineering.

- Russia: Design, construction and interior finishing of an International Congress Centre and Hyatt Regency hotel in Rostov-on-Don - \$99.85 m;
- **Serbia:** RTB Bor, reconstruction of the smelter and construction of a new sulfuric acid plant €53.2 m;
- Russia: Construction and installation works on the administrative building OOO "Gasprom Transgaz" in the city of Uhta - \$43.8 m;
- Serbia: Construction of Šarani tunnel for the future E 763 highway - €41 m;
- Russia: Construction and installation works on the production base in Astrahan - €36.5 m;

**Kazahstan**: Construction and installation works and furnishing hospital with medical equipment in the city of Aktau - €25.1 m;

 Ghana: N.C.A. Tower, Building construction in area of 29.000 m2 - €20 m;

### Signed new contracts



Energoprojekt Visokogradnja Company:

Country: Russia

MKC-RosEvroDevelopment Investor:

**Project value:** \$99.85 m

**Construction period:** The project delivery deadline is 18 months. Services:

Design, construction and interior finishing of an

International Congress Centre and Hyatt Regency hotel

in Rostov-on-Don.



Company: Energoprojekt Visokogradnja

**Country:** Russia **Project value:** \$43.8 m

**Construction period:** The deadline for completion of the project is December

2013.

Services: Construction and installation works on the

> administrative building OOO "Gasprom Transgaz" in the city of Uhta, Republic of Komi, Russian Federation.

Company: Energoprojekt Niskogradnja

Country: Serbia

Koridori Srbije Itd. Investor:

€41 m **Project value:** 

**Construction period:** The project delivery deadline is 34 months.

Construction of Šarani tunnel (two parallel tunnel tubes Services:

884 m long) for the future E 763 highway, Ljig-Požega

sector, Takovo-Preljina section



### Signed new contracts



**Company:** Energoprojekt Visokogradnja

Country: Russia

**Investor:** Schlumberger Logelco Inc.

**Project value:** \$36.5 m

**Construction period:** The deadline for completion of the project is 14 months

Services: Construction and installation works on the production

base in Astrahan



**Company:** Energoprojekt Niskogradnja

Country: Peru

**Consortium :** Colombian company Conalvias S.A.

**Investor:** Ministry of Transport and Communications

**Project value:** \$33 m

**Construction period:** The deadline for completion of the project is 18 months

Services: Rehabilitation and reconstruction of the road section

Pericos-San Ignacio, in the region of Cajamarca, in the

mountain area of Peru, in length of 55 km



Country: Kazahstan

Investor: Sofie Medgroup TOO

**Project value:** \$25.1 m

**Construction period:** The deadline for completion of the project is 15 months

Services: Construction and installation works and furnishing

hospital with medical equipment in the city of Aktau





### Signed new contracts



Company: Energoprojekt Hidroinženjering

Country: Algeria

**Investor:** National Agency for dams and transfers

**Project value:** €14.7 m

**Construction period:** The deadline for completion of the project is 46 months

Services: Detailed design development, technical assistance and supervision on the construction of three dams - Seklafa in the region of Laghouat; Beni Slimane in the region of

Médéa; Soubella in the region of M'Sila; Bouzina, in the

region of Batna; Tarzout in the region of Chlef and

Djedra in the region of Souk-Ahras



Country: Peru

**Consortium :** Colombian company Conalvias S.A. and Peruvian

company Superconcreto S.A.

**Investor:** Ministry of Transport and Communications

**Project value:** €23.4 m

**Construction period:** The deadline for completion of the project is 24 months

Services: Rehabilitation and reconstruction of the road

Chongoyape-Cochabamba-Cajamarca

Country: Energoprojekt Entel
Quatar, UAE and Oman

**Investor:** KAHRAMAA, PAEW, Abu Dhabi Distribution Company

**Project value:** €7 m


**Construction period:** The deadline for completion of the project is extended

for 36 months.

Services: Development of the Medium-term strategy of supplying

Quatar with electricity and water, Construction of water

distribution networks in the region of Al Dakhliyah



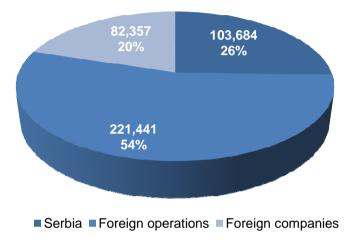




### **Current Projects by Company**



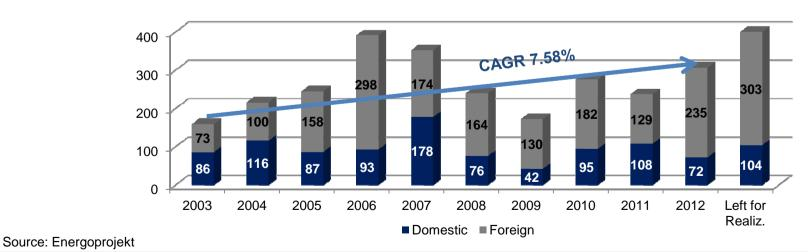
## The remaining order book by region 000 EUR, 31.03.2013.



#### The remaining order book by Company, 31.03.2013.

The Remaining Order Book	Serbia in 000 EUR	Foreign in 000 EUR	Total in 000 EUR	% of Total
Visokogradnja	15,308	140,859	156,167	38%
Niskogradnja	42,327	70,486	112,813	28%
Oprema	37,259	23,228	60,487	15%
Entel	2,242	53,985	56,227	14%
Hidroinženjering	1,016	14,396	15,412	4%
Energodata	4,561	0	4,561	1%
Industrija	608	0	608	0%
Arhitektura	363	844	1,207	0%
Garant	0	0	0	0%

#### Signed new contracts, in million EUR



### Sector - brief info



- ➤ The value of works done by contractors from the Republic of Serbia for the period January-December 2012. decreased by 3% in comparison to the same period of 2011. Observed by type of constructions, the value of works done on buildings decreased by 1.8%, while on other constructions have fallen by 4.1%.
- The value of **new contracts** with contractors from the Republic of Serbia have fallen by 11.4% in the period January-December 2012., Y-o-Y, while the value of works carried out abroad have risen by 10.9% in the same period of time.
- ➤ The total **number of issued building permits** increased by 0.7% in the period January-December 2012., Y-o-Y. Observed by type of constructions, the number of permits issued for buildings increased by 1.5%, while the number of permits issued for other constructions decreased by 1.8%.
- According to the issued building permits, in the period January-December 2012., compared to the same period of 2011., the **number of dwellings** decreased by 8.7% and useful area of dwellings decreased by 3.1%.
- For this period of time, **number of workers** on construction sites have decreased by 6.7%, while hours worked on construction sites have fallen by 5%.

Source: Statistical Office of the Republic of Serbia

### **Content**



0	Company Profile	3
0	Energoprojekt Key Markets	8
0	Corporate Structure	11
0	Operating Results - Key Financials	16
0	Current Projects	25
0	Company Shares	32
0	Four-year business policy program	37

### **Movements in line with Serbian Equity Market**



#### Comparison of stock prices of Energoprojekt Holding and Belex indices, 2007 – April 2013



# Daily volumes and closing prices of Energoprojekt Holding stocks on the BSE: 2007 – April 2013



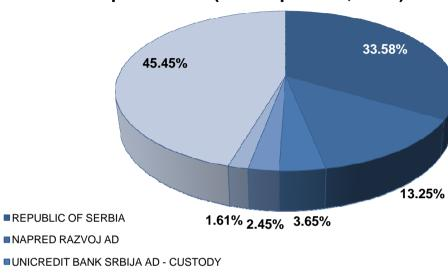
#### Key stock trading data\* (as of April 30th, 2013)

Share price (RSD):	707	<ul> <li>MCAP (€ m):</li> </ul>	63.6
<ul> <li>YTD Change</li> </ul>	16.9%	MCAP/Sales: *	0.27
52 Wk high (RSD):	794	<ul><li>MCAP/Equity: *</li></ul>	0.57
• 52 Wk low (RSD):	380	<ul> <li>MCAP/Net profit: *</li> </ul>	8.02
<ul><li>Number of shares:</li></ul>	9,937,538	• ROE: *	7.08%
<ul><li>Beta (Belex15)</li></ul>	1.55	<ul> <li>Trading volume share (01.01 30.04.2013.):</li> </ul>	1.50%
Source: Belgrade Stock Exchange, Central Securiti	es Depository and Clearing House	* Trading data are based on reports from the year 2012.	

### **Energoprojekt Shareholder Structure, Prime Listing**



#### Ownership structure (as of April 30th, 2013)



- ■UNICREDIT BANK SRBIJA AD CUSTODY
- RAIFFEISENBANK AD CUSTODY
- ■GUSTAVIADAVEGARDH FONDER AKTIE
- ■OTHER

#### **Prime Market - Ranking by Turnover** (as of April 30th, 2013)

	Turnover EUR m		Price Change		
Rank	Company	2011	2012	2011	2012
1	NIS a.d., Novi Sad*	17.72	10.97	21.65%	27.58%
2	Energoprojekt holding a.d., Beograd	6.42	0.90	54.34%	16.86%
3	Aerodrom Nikola Tesla a.d., Beograd**	3.67	1.97	-10.04%	6.03%
4	Soja protein a.d., Bečej	7.36	11.01	30.09%	-11.97%
5	Tigar a.d., Pirot	0.48	0.10	-58.17%	-13.02%
* Since the beginning of trading, as of August 30th 2010 **Trading started in 2011					

Source: Belgrade Stock Exchange, Central Securities Depository and Clearing House

#### **Prime Market - Ranking by MCAP** (as of April 30th, 2013)

		MCAP	2011
Rank	Company	EUR m	Price Change
1	NIS a.d., Novi Sad	1,385.11	27.58%
2	Aerodrom Nikola Tesla a.d., Beograd	147.34	6.03%
3	Soja protein a.d., Bečej	87.18	-11.97%
4	Energoprojekt holding a.d., Beograd	63.56	16.86%
5	Tigar a.d. , Pirot	2.91	-13.02%

- ➤ Member of: SRX, STOXX Eastern Europe TMI Index, STOXX Balkan TMI, STOXX Sub Balkan TMI, STOXX Sub Balkan 30, STOXX Balkan 50 Equal Weighted Index, Dow Jones FEAS Composite Index, Dow Jones **FEAS South East Europe Index**
- Listed on the Prime Market on the Belgrade Stock Exchange
- > Ownership is almost equally divided between the State. the institutional investors, and the individuals
- > Free-float is around 53.2% and is one of the biggest in Belex15
- Share of individual investors is 32.11%

Note: Members of the Supervisory Board, CEO & Executive Directors of the Holding, and CEOs of subsidiaries have a total share of 1%. Share of former and current employees is approx. 20%.







#### Trading multiples of construction companies in the region as of April 30th, 2013

Company	Company Logo	Country of origin	P/E	P/S	P/BV	EV/S	EV/EBIT	EV/EBITDA
Energoprojekt	ME		8.02	0.27	0.57	0.32	11.65	6.82
Budimex SA	budimex		11.11	0.35	4.36	0.20	6.54	5.25
Mostostal	Mostostal		-	0.02	0.21	0.17	-	-
PBG SA	PBG <sub>s.A.</sub>		-	0.02	0.30	0.79	-	-
Enka	ENKA	C*	15.18	1.52	1.73	1.26	11.40	9.77
Abengoa SA	ABENGOA	<b>潘</b>	2.09	0.06	0.15	1.07	11.08	6.84
Hochtief AG	△ HOCHTIEF	**	17.69	0.16	1.52	0.31	11.38	4.79
Ferrovial SA	ferrovial	- ※	13.59	1.25	1.61	1.77	19.19	14.66
Eiffage SA	■EIFFAGE		13.35	0.21	1.27	1.18	13.81	8.16
Dalekovod	△ palekovop		-	0.09	0.52	0.92	-	-
Strabag SE	STRABAG		29.36	0.14	0.71	0.21	13.16	4.42
GEK Terna	EGEK	<b>=</b>	-	0.29	0.51	1.56	83.29	13.89
Ingra	<b>SINGRA</b>		-	0.40	0.21	7.54	-	-
Median:			13.59	0.19	0.62	0.99	12.28	7.50
ENHL / Median			59%	145%	92%	32%	95%	91%
ENHL Growth P	otential		69%	-31%	9%	211%	5%	10%

Source: Energoprojekt, Bloomberg

### **Brief review of 2012**



- ➢ Good results despite debt crisis: In the 2012 despite the bad situation in Europe as well as in Serbian construction sector, Energoprojekt recorded consolidated revenues of EUR 250.8 million, EBT of EUR 8.9 million and new contracts in ammount of EUR 307.3 million which is far more than planned and realized in the previous year.
- ➤ Improved efficiency: In the 2012 Energoprojekt placed an emphasis on business process improvement and establishment of appropriate business procedures, while labor force was decreased for 23 employees.
- Largest on going contracts are: €26.8 million for design and construction of the hotel complex in the city of Aktau in the Republic of Kazahstan; €23.4 million and \$33 million for rehabilitation and reconstruction of the road sections Chongoyape-Cochabamba-Cajamarca and Pericos-San Ignacio in Peru; €14.7 million for detailed design development, technical assistance and supervision on the construction of several dams in Algeria; \$99.85 million for design, construction and interior finishing of an International Congress Centre and Hyatt Regency hotel in Rostov-on-Don; \$43.8 million for construction and installation works on the administrative building OOO "Gasprom Transgaz" in the city of Uhta, Republic of Komi; €41 million for construction of Šarani tunnel for the future E 763 highway; \$36.5 million for construction and installation works on the production base in Astrahan in Russia and \$25.1 million for construction and installation works and furnishing hospital with medical equipment in the city of Aktau in the Republic of Kazahstan.

### **Content**



0	Four-year business policy program	37
0	Company Shares	31
0	Current Projects	25
0	Operating Results - Key Financials	16
0	Corporate Structure	11
0	Energoprojekt Key Markets	8
0	Company Profile	3





- ➤ Planned revenue growth trend: In 2013 management of Energoprojekt planned collective consolidated revenue of EUR 258 million. In the period from 2013-2015 Energoprojekt expects consolidated revenue growth in the range of 3-4%.
- Forecasted EBT increase: For this year, Energoprojekt waiting consolidated EBT of EUR 7.6 million. In the mid-termr business policy program, Energoprojekt predicted consolidated EBT growth rate in the range of 5-10%.

In 000 EUR	2013	2014	2015
Consolidated Revenue	257,925	267,418	278,115
Year / 2011	108	112	117
Consolidated EBT	7,612	8,355	9,190
Year / 2011	121	133	146





# Thank You!

http://www.energoprojekt.rs/